

### **FOR SALE**

336,204 SF Newer Industrial 775 Logistics Drive | BELVIDERE, ILLNOIS



LandMark Real Estate Group is proud to offer the 336,204 SF warehouse/manufacturing center at 775 Logistics Drive in Belvidere, Illinois. Just built in 2017 with several amenities, the facility is bright, clean, features excellent clear heights, column spacing, cranes and heavy power.

- > Land Site. 26.66 acres, including detention
- > Total Building. 336,204 SF—Expandable; Main Office. 20,736 SF
- > Receiving Office/Restrooms/Driver Room. 1,257 SF
- > Clear Heights. 27'-35'
- > Column Spacing. 51'-6 x 54'
- > Loading. (24) fully equipped raised docks; (3) 14'Wx16'H Grade-Level doors
- > Power. 12,000a/480v/3 ph (three 4,000a services)
- > Cranes. 35-T and 50-T. Bridges/Motors may go with current tenant
- > Rail. Union Pacific rail adjacent, no existing spur
- > Lighting. LED
- > HVAC. Office—heat &A/C; Warehouse—heat only with make-up air up to 6 exchanges per hour
- Car Parking. 366, including ADA
- > Trailer Parking. Approx. 16 between docks; Expandable
- > Water/Sewer. City
- > Fire Protection. ESFR wet sprinkler system

### For SALE

336,204 SF Industrial
Warehouse/Manufacturing Center
Built 2017

C. Shane Van Sickle shane@LMCOS.com

M: 815.979.0242 W: 815.639.0034 ext. 16

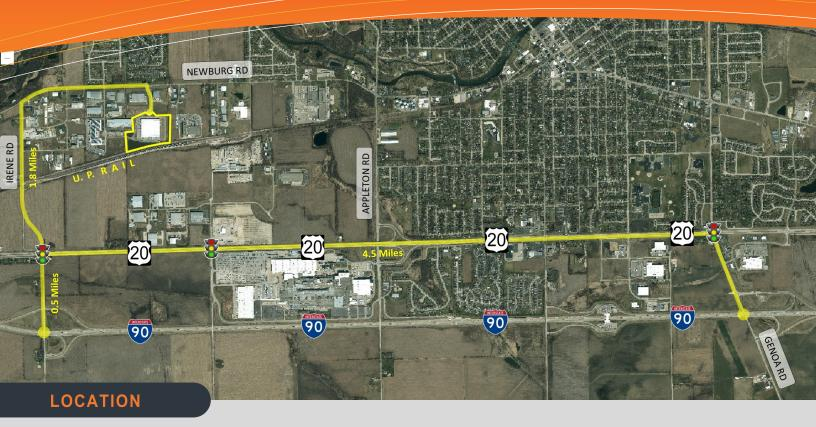
LandMark Real Estate Group 6735 Vistagreen Way, Suite 100 Rockford, Illinois 61107

www.LMCOS.com



### **FOR SALE**

336,204 SF Newer Industrial 775 Logistics Drive | BELVIDERE, ILLNOIS



Located just off Newburg Rd. in an established industrial park, the property is just 1.8 miles from US Bypass 20 and 2.3 miles from I-90 @Irene Rd.

Belvidere is a well-established and growing community with quality schools, regional work force, and great proximity to interstate, regional highways and transportation centers such as The Chicago/Rockford Int'l Airport and O'Hare International Airport.

Adjacent west is Rockford, Illinois' third largest city (MSA population +/- 340,000); Chicago and O'Hare are 70 miles to the east—all 6-lane interstate. Full I-90 access at Irene Rd (2.3 mi) and Genoa Rd (5 mi).






## **FOR SALE**





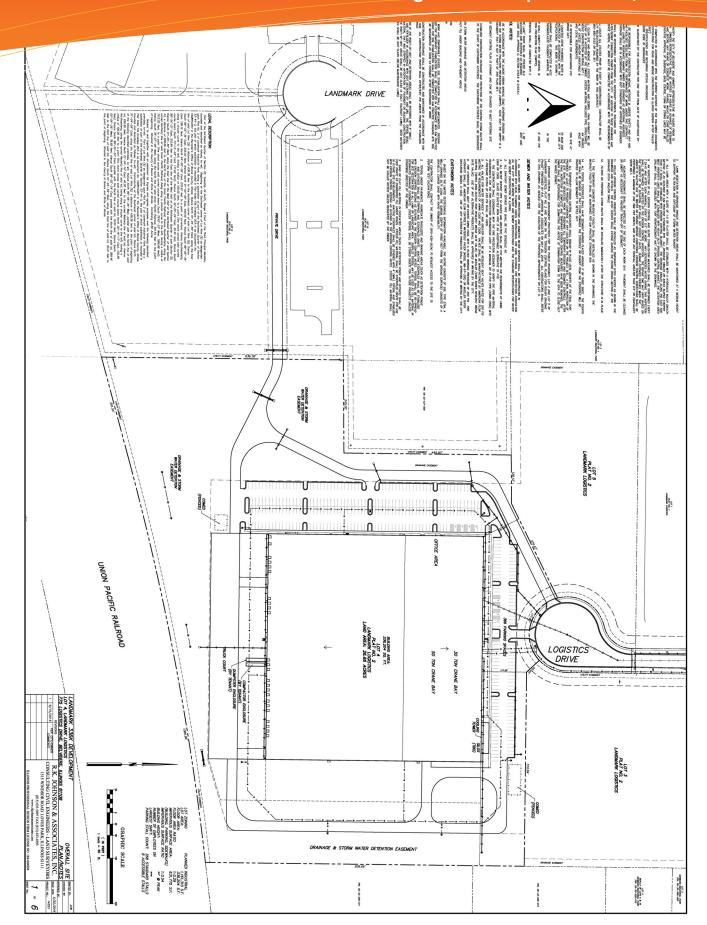













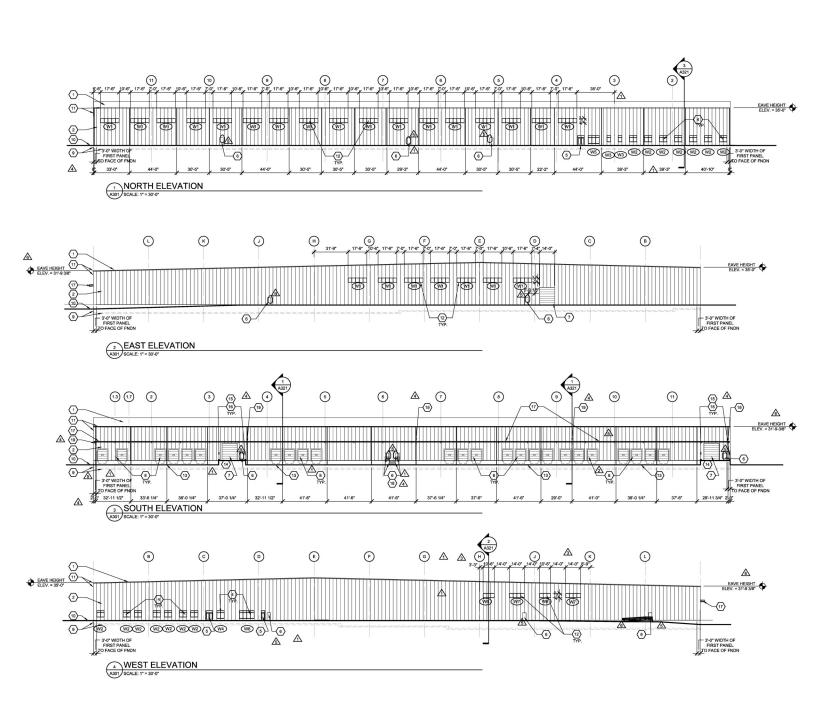
















#### **LOCATION OVERVIEW**

### **Rockford MSA (Winnebago and Boone Counties)**

**Population** 

336,928

Median Household Income

**Number of Employees** 

56,899

157,305

Median Age


39.7

**Unemployment Rate** 

5.9%

**Housing Units** 

145,523



## **Regional Investment**

The regional economic impact figures and industry specific capital investment includes data from January 2016 through December 2021 Source: RAEDC Project Database



New & Renovated Space 6,388,440 sq. ft.

Capital Investment \$1,333,641,056 New & Retained Jobs 8.320



Manufacturing

Capital Investment \$221,448,414

This includes but is not limited to aerospace, medical, automotive, and additive manufacturing.



Education

Capital Investment \$144,625,000

Includes universities, private schools, RPS205, HSD 122, & HCSD 206.



Logistics & Distribution

Capital Investment \$80,045,900

This includes but is not limited to warehouse, airport improvements, and distribution.



Healthcare

Capital Investment \$649,833,160

This combines data from our region's four health systems, VA services, and other medical establishments.



## **Awards & Recognition**



#4

IndustryWeek
Best Places
to Work in
Manufacturing in
the Nation

## smartasset"

#4

SmartAsset Healthcare access & home affordability (3<sup>rd</sup> straight year)



#5

Milken Institute Best-Performing Cities for Job Growth



#6

Forbes Easiest Places to Make Your Mark

#### smartasset"

#9

SmartAsset
Best Places to
Work In
Manufacturing

# Reader's

Top 15

Reader's Digest Best Places to Move to in the Nation



#6

USA Today Fastest Growing Housing Market

## Rockford

постичен авиа верхорые изминутыват други;

100 Park Ave, Suite 100, Rockford, Illinois 61101 T:815.987-8118 | Information@RockfordIL.com

#### Legal Disclaimer